## Make sense of problems and persevere in solving them. Mathematical Practice 1



When presented with a problem, I can make a plan, carry out my plan, and check its success.

BEFORE...

**DURING...** 

AFTER...

**EXPLAIN** the problem to myself.

## MAKE A PLAN to solve the problem

- What is the question?
- What do I know?
- What do I need to find out?
- What tools/strategies will I use?

PERSEVERE (Stick to it!)

MONITOR my work

ASK myself, "Does this make sense?"

CHANGE my plan if it isn't working out

#### CHECK

- Is my answer correct?
- How do my representations connect to my solution?

#### EVALUATE

- What worked/didn't work?
- How was my solution similar or different from my classmates'?

### Reason abstractly and quantitatively.



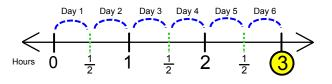
I can use numbers, words, and reasoning habits to help me make sense of problems.

#### Contextualize (Numbers to Words)

$$\frac{1}{2}$$
 x 6 = 3 or 6 x  $\frac{1}{2}$  = 3

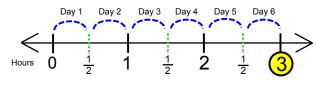


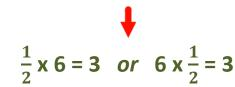
Mary practices the piano  $\frac{1}{2}$  hour a day for 6 days. How many total hours does she practice?



#### Decontextualize (Words to Numbers)

Mary practices the piano  $\frac{1}{2}$  hour a day for 6 days. How many total hours does she practice?





#### **Reasoning Habits**

- 1) Make an understandable representation of the problem. 3) Pay attention to the meaning of the numbers.

2) Think about the units involved.

4) Use the properties of operations or objects.

## Construct viable arguments and critique the reasoning of others. Mathematical Practice 3



I can make logical arguments and respond to the mathematical thinking of others.

I can <u>make and present</u> arguments by...

- using objects, drawings, diagrams and actions
- using examples and non-examples
- relating to contexts

I can analyze the reasoning of others by...

- listening
- asking and answering questions
- comparing strategies and arguments

#### Model with mathematics.

**Mathematical Practice 4** 



### I can recognize math in everyday life and use math I know to solve problems.

#### I can...

My box turtle is getting a new tank. He is 5 1/2" long and 3" tall. One side length of the tank needs to be 5 times his length. How long will the length of the tank need to be?

Use **estimates** to make the problem simpler.

I will round 5 1/2" to 6".

Find **important numbers**.

Turtle: About 6" long
Tank: 5 times the length

of the turtle

Consider my answer – Does it make sense?

I thought about the problem again and a 30" side length on the tank makes sense!

Think about the **relationship**to find an **answer**.

The tank (30") is 5 times bigger than the turtle length (6").

Turtle	Tank
Length	Length
(inches)	(inches)
4	20
5	25
6	30
7	35
Q	40

Use **tools** to **show relationships**.

...to solve everyday problems.

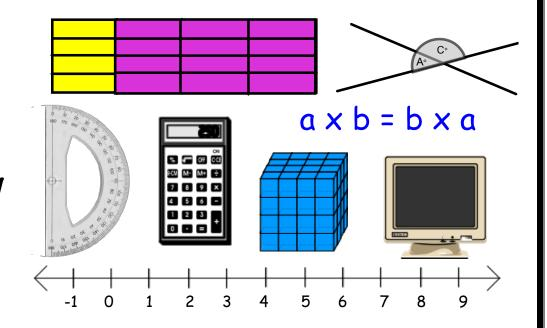
### Use appropriate tools strategically.

Mathematical Practice 5



I can use certain tools to help me explore and deepen my math understanding.

- I know <u>HOW</u> and <u>WHEN</u> to use math tools.
- I can reason: "Did the tool I used give me an answer that makes sense?"



## Attend to precision.

Mathematical practice 6



## I can be precise when solving problems and clear when communicating my ideas.

Mathematicians communicate with others using...

symbol: equal (the same as)
48 inches = 4 feet

L\_units of \_\_\_. measure

- math vocabulary with clear definitions
- symbols that have meaning
- context labels
- units of measure
- calculations that are accurate and efficient

#### Look for and make use of structure.

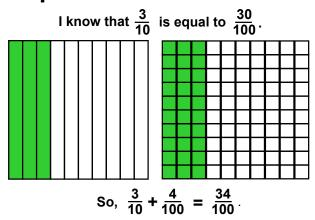
Mathematical Practice 7



I can see and understand how numbers and spaces are organized and put together as parts and wholes.

#### Numbers

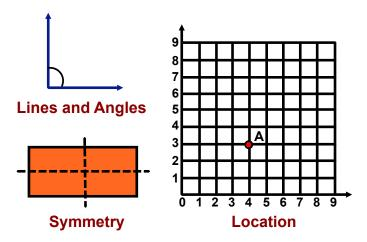
For Example:



**Equivalent Fractions** 

**Spaces** 

For Example:



# Look for and express regularity in repeated reasoning. Mathematical Practice 8



## I can notice when calculations are repeated. Then, I can find more general methods and short cuts.

As I work...

...I think about what I'm trying to figure out while I pay attention to the details

...l evaluate if my results are reasonable.

There are many ways to decompose  $\frac{3}{8}$  because it is composed of repeated  $\frac{1}{8}$  s.

I CAN.....

....draw a whole and shade in three  $\frac{1}{8}$  s parts.



....add eighths.

$$\frac{3}{8} = \frac{1}{8} + \frac{1}{8} + \frac{1}{8}$$

....count by eighths. (one-eighth, two eighths, three eighths)

$$\frac{3}{8} = \frac{1}{8}, \frac{1}{8}, \frac{1}{8}$$

....jump three  $\frac{1}{8}$  size jumps on a number line.

